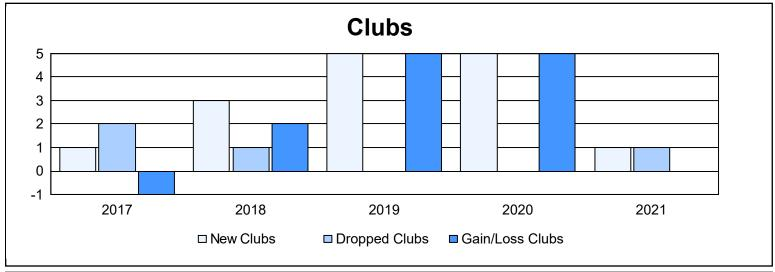
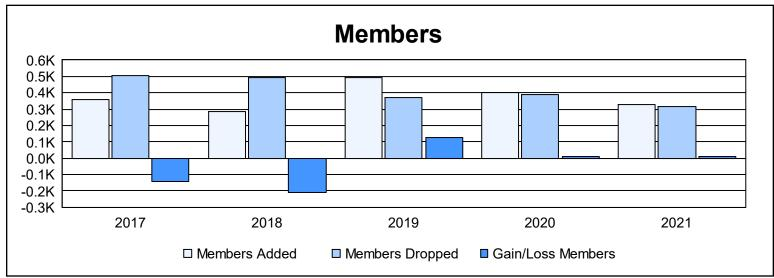
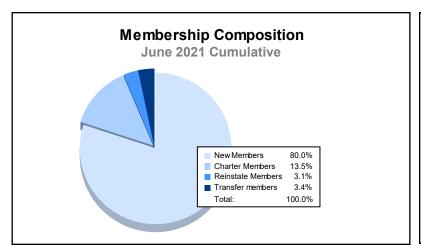
District 108 YB As of June 2021 Cumulative

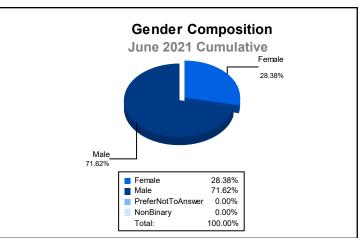
Year	New Clubs	Dropped Clubs	Gain/ Loss Clubs	New Members	Charter Members	Reinstate Members	Transfer Members	Total Member Added	Total Members Dropped	Gain/ Loss Members
2016-2017	1	2	-1	294	22	16	26	358	502	-144
2017-2018	3	1	2	180	74	9	22	285	493	-208
2018-2019	5	0	5	323	134	11	26	494	370	124
2019-2020	5	0	5	252	128	5	18	403	391	12
2020-2021	1	1	0	260	44	10	11	325	315	10
Average	3	1	2	262	80	10	21	373	414	-41





MBR0065 Page 1 of 2 5/10/2022 2:53:33AM





MBR0065 Page 2 of 2 5/10/2022 2:53:33AM